

### 

# CONTENTS

7	Topic	l Learn About	Songs and Music	Page
Unit 1 Salute Our	National Anthem	<ul> <li>What our National Anthem means</li> <li>How we should behave when we sing our National Anthem</li> </ul>		2
Nation!	Our School Song	The school motto	School song	6
	Sounds Around Me	<ul> <li>Recognising sounds</li> <li>Describing sounds</li> <li>Making different sounds with my voice</li> </ul>		8
Unit 2 The Different Sounds of Music	Percussion Instruments	Differences in sound		14
	Creative Corner	Acting out a story to music		16



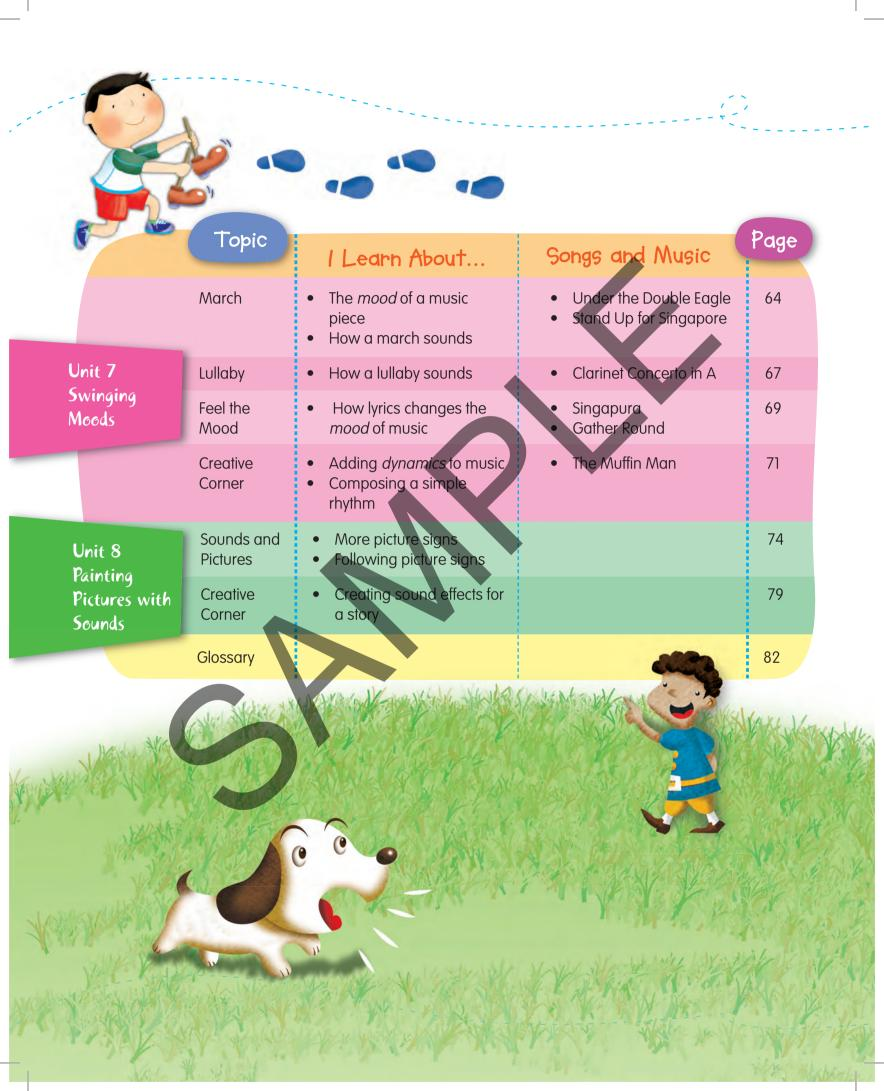
Takin		b		
	Topic	l Learn About	Songs and Music	Page
	Sounds that have a Steady Beat	<ul><li>Steady beats</li><li>Pulse</li></ul>	• Military March No.1	18
Unit 3 Rhythm is Fun!  Unit 4 It's Time to Sing!	Clap the Rhythm	<ul> <li>4</li> <li>4</li> <li>4</li> <li>:  </li> <li>Clapping and reading rhythms</li> <li>Fitting words to a rhythm</li> </ul>	<ul> <li>Nine Little Children</li> <li>Skip to My Lou</li> </ul>	20
	Creative Corner	Composing a simple rhythm	One Little Finger	25
	Music Class	Basic singing rules	Music Class	28
	Wonderful Melodies (1)	<ul> <li>Solfege</li> <li>Soh, me and lah, and their handsigns</li> <li>2</li> </ul>	Good Morning	30
	Wonderful Melodies (2)	Composing in solfege		34
	Wonderful Melodies (3)	<ul><li>Doh and its handsign</li><li>Ray and its handsign</li></ul>	<ul><li>Pease Porridge Hot</li><li>Surprise Symphony</li><li>Great Big House</li></ul>	36
	Creative Corner	Two-part singing	<ul> <li>Down by the Station</li> </ul>	39
			6	



----

	Topic	1 Learn About	Songs and Music	Page
	Loud and Soft Sounds	<ul> <li>Making loud and soft sounds with percussion instruments</li> </ul>	Making Music Together	42
Unit 5 The Right Dynamics	Dynamic Markings	<ul> <li>Reading picture signs</li> <li>f, p</li> <li>Fah and its handsign</li> </ul>	<ul><li>Giant and Dwarf</li><li>Little Flying Elephant</li></ul>	45
	Make Your Own Instruments!	<ul> <li>How household objects can be percussion instruments</li> </ul>		50
	Creative Corner	<ul> <li>Drawing picture signs</li> <li>Making percussion instruments from household objects</li> </ul>		51
	Animal Talk	<ul> <li>Smooth and detached sounds (legato, staccato)</li> </ul>	<ul><li>In the Farm</li></ul>	54
Unit 6 The Animal Concert	All Animals Big and Small	<ul> <li>How different sounds express different animal behaviours</li> <li>How to produce different sounds when singing</li> </ul>	<ul> <li>Violin Concerto No.1</li> <li>The Carnival of the Animals</li> <li>Flight of the Bumble Bee</li> <li>Let's Catch Him!</li> <li>Six Little Ducks</li> </ul>	56
	Activity Spot	<ul><li> 'Painting' with music</li><li> Creating sound effects</li></ul>	The Carnival of the     Animals	61
		Sind the second of the second		

Jan II





## Salute Our Nation!

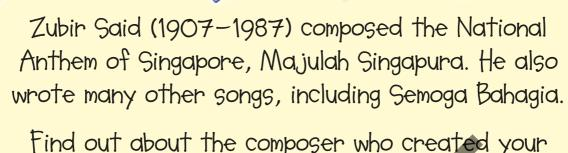
Let's learn to sing our National Anthem and find out about our national symbols.



### National Anthem

1 Sing the National Anthem in class. Write the lyrics of your National Anthem below.






Find out about the composer who created your country's National Anthem. Write down the details in the space below.





How does the National Anthem sound?



4

- 2 Where do you normally hear or sing the National Anthem?
  - How should you sing the National Anthem? Tick the correct .



LMusic1 Unit 1.indd 5 19/11/18 9:58 AM

### Our School Song

1 We sing the National Anthem every day in school. We also sing the school song.

Paste or write the words of your school song below. Learn your school song.



6