## Explore the creative world of art with me, ARTIE, your

۲

۲

## Contents **Preface and Features** Start with Art! Unit 1 Balloon Up! Mirror It on Paper! 8 Unit 2 12 What a Fun World! Unit 3 Not Circle? Not Square! Unit 4 16 20 Unit 5 Going On and On! Unit 6 Mix and Make 24 Let's Go On! Make It with Colours 30 Unit 7 Let's Go On! Make It Digital Unit 8 36 Add to Make 42 Unit 9 I'm Cool! I'm Warm! Unit 10 48 Alike, Yet Different! Unit 11 54 Unit 12 Zoom! 58 Dress Me Up with Patterns! Unit 13 62 Unit 14 Find a Tool! 66 Soft, Prickly or Smooth? Unit 15 72 Unit 16 Have Great Ideas! 76 More About Myself **Unit** 17 80 **Unit 18** My Journey in Exploring Art 84 88 Glossary

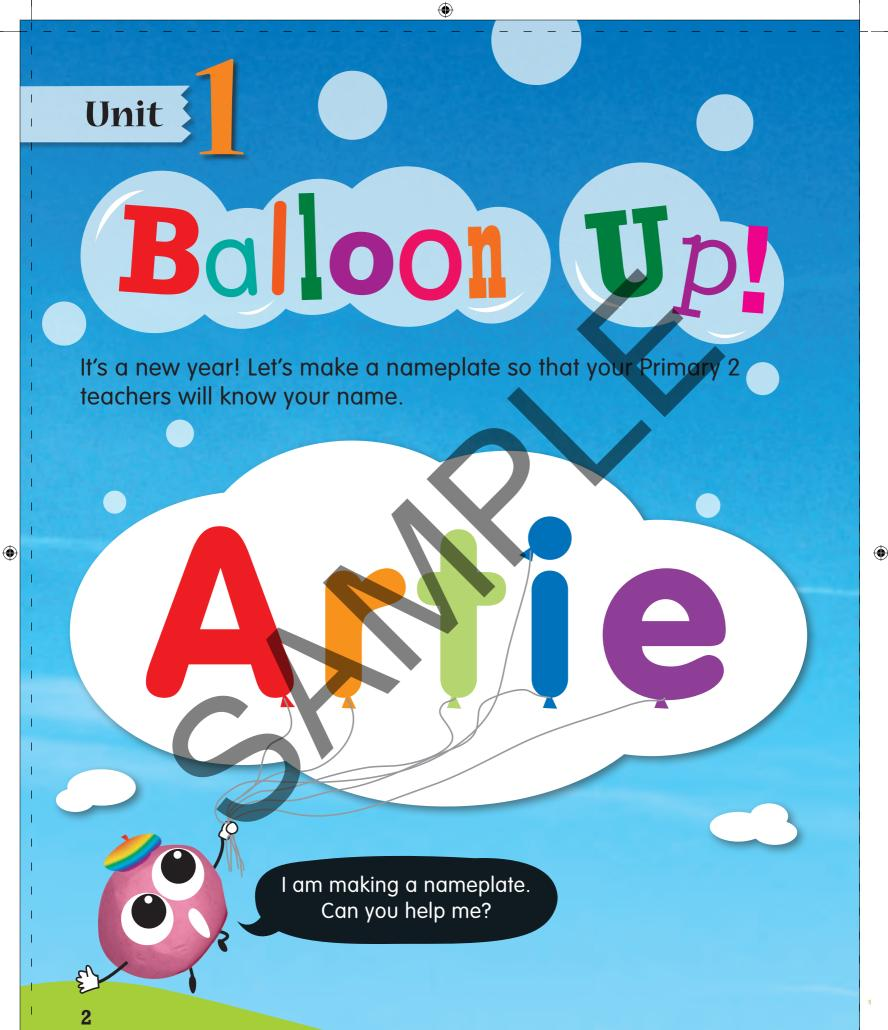
( )

P2ArtTB\_prelim.indd 3

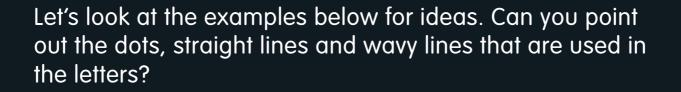
۲

iii

 $\overline{\bullet}$ 



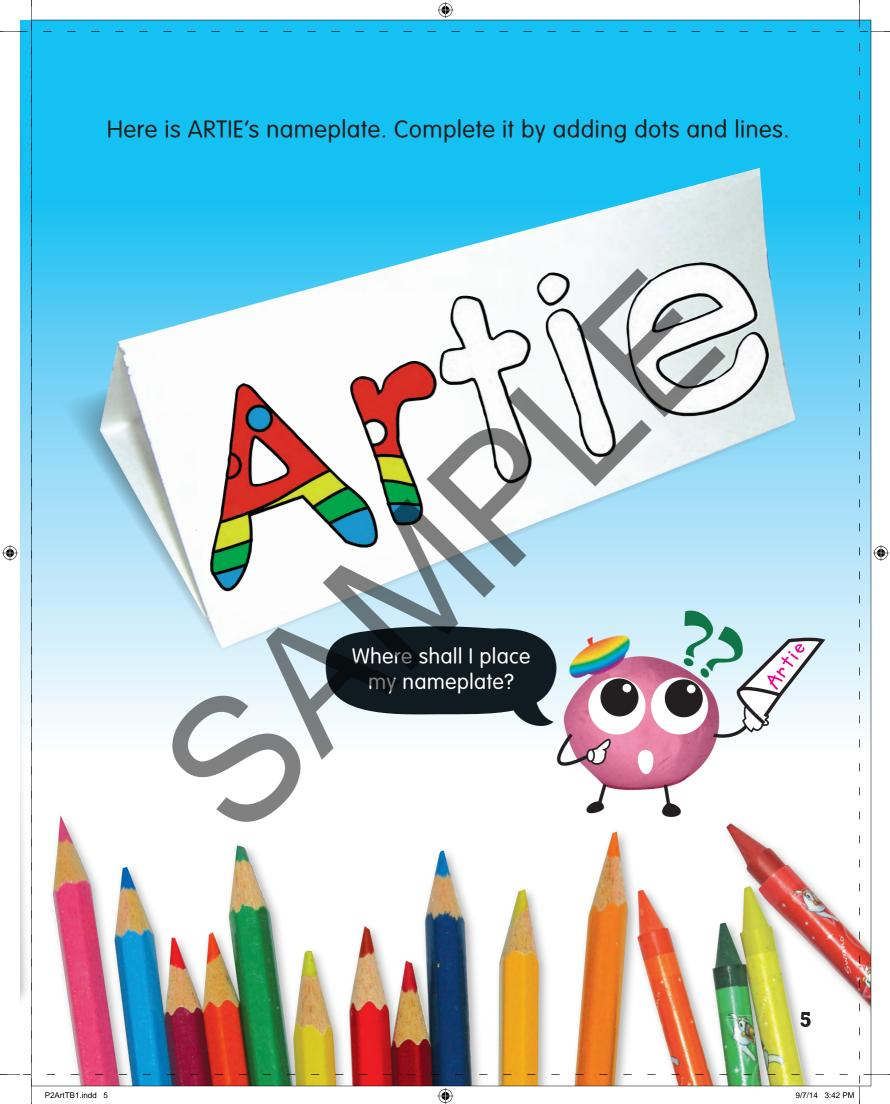
P2ArtTB1.indd 2



۲

۲

Draw another five types of lines in the space below. Dotted line Т 1 ۲ ۲ 1 P2ArtTB1.indd 4 ۲ 9/7/14 3:42 PM



   		•	
Learn	to 'balloon up' a let	ter using the steps below.	
V	Vrite the letter 'A'.	Draw dotted lines around the letter. Join the dotted lines.	
Now o below	choose another lette	er and iry out the steps in the space	
6 P2ArtTB1.indd 6			9/7/14 3:4

\_

