



	Contents		
	Physical Health	4	N
Lesson	Title	Page	
1	Members Of The Body	3	
2	Taller and Heavier	5	
3	When I Grow Up	9	
4	Keeping Fit	13	
5	Practise Good Posture	15	
6 & 7	Nice And Clean	17	
8	Treasure Your Teeth	21	
9 & 10	Caring For My Mouth	23	



1)

1

Environment And Your Health

_	Lesson	Title	Page
	_ 1	Watch Out!	29
7-1-5	<u> </u>	Fire, Fire!	31
THE THE	3	Not Water Play	33
CREEKS C	٢ 4	Where Do I Cross?	35
	5	Danger!	37
	6	Going Home Alone	39
	2 7	Be Aware!	41
- Mark	8	Should I Go With Them?	43

Emotional And Psychological Health

	Lesson	Title	Page
	1	Feelings	47
	2	How Do I Feel?	51
	3	In A New Place	53
	4	May I Touch You?	55
	5	It Is Not My Fault	57
5	6	What Can I Do?	59
	7 7	Being Safe At Home	61
	8	Being Safe In Public	63

Learning Log





Physical Health

In this section, you will learn:

- about your body and how it changes as you grow;
- how exercise, water, fresh air and sunshine are good for you;
 - how to keep your body clean; and
- how to take good care of your teeth, gums and tongue.



Name:

Class:

nembers Of The Bo

Date:

Lesson 1

Sing the song below.

My Body

Verse 1: Head and shoulders, knees and toes, Knees and toes, knees and toes! Heads and shoulders, knees and toes, Members of my body!

Verse 2:

Elbows, ankles, feet and soles Feet and soles, feet and soles! Elbows, ankles, feet and soles Members of my body! Neck and chest, and hips and legs Hips and legs, hips and legs! Neck and chest, and hips and legs Members of my body!

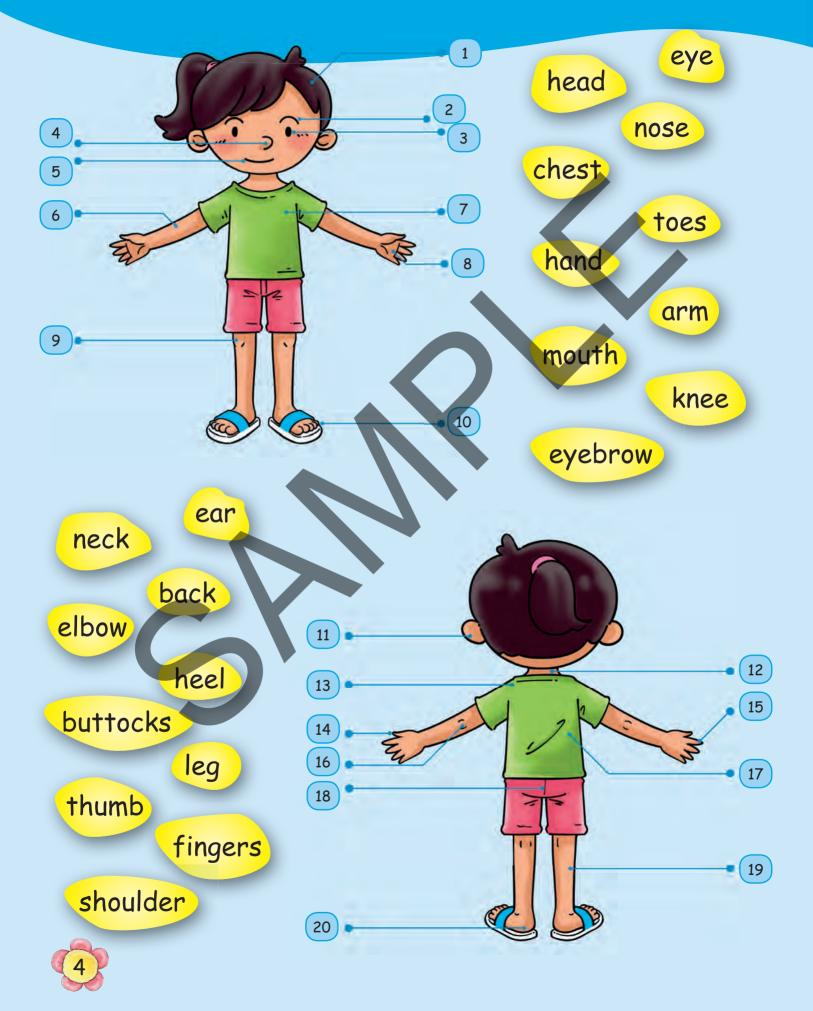
Verse 3:

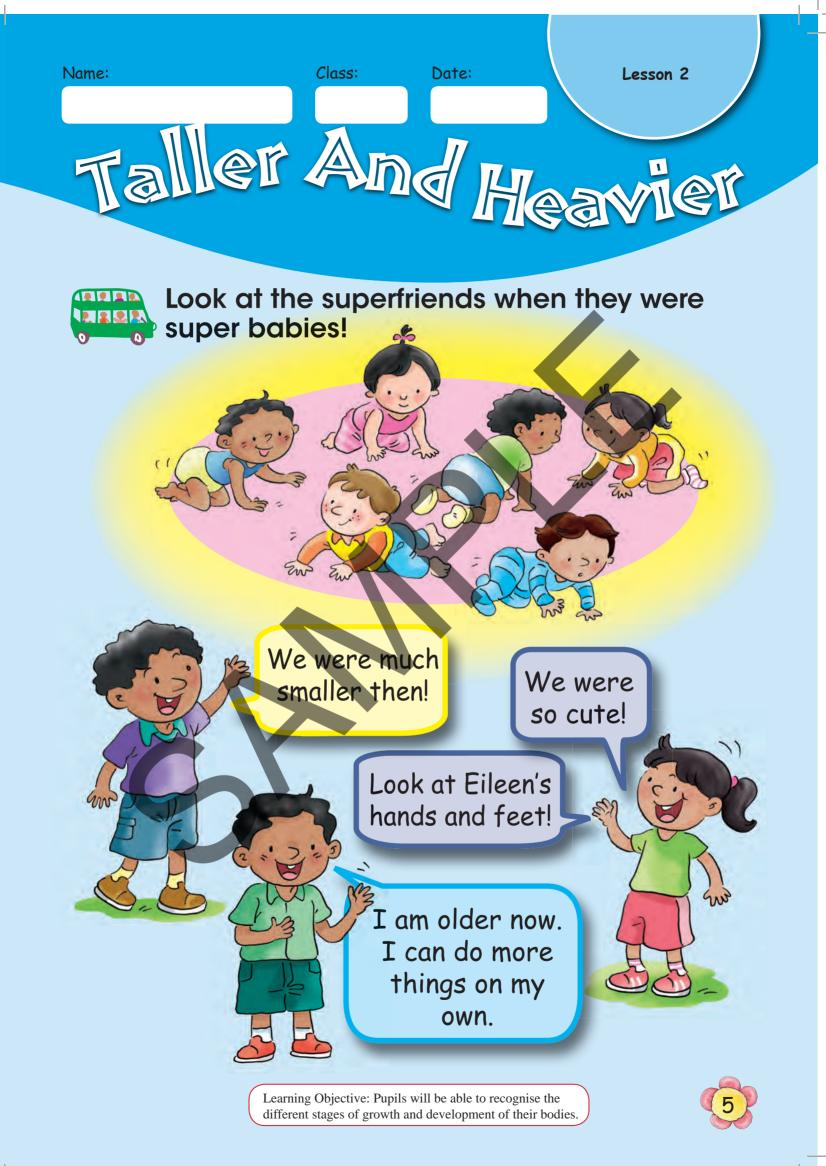
Verse 4 Eyes and ears, and mouth and nose, Mouth and nose, mouth and nose! Eyes and ears, and mouth and nose, Members of my body!

Learning Objective: Pupils will be able to recognise the different stages of growth and development of their bodies.

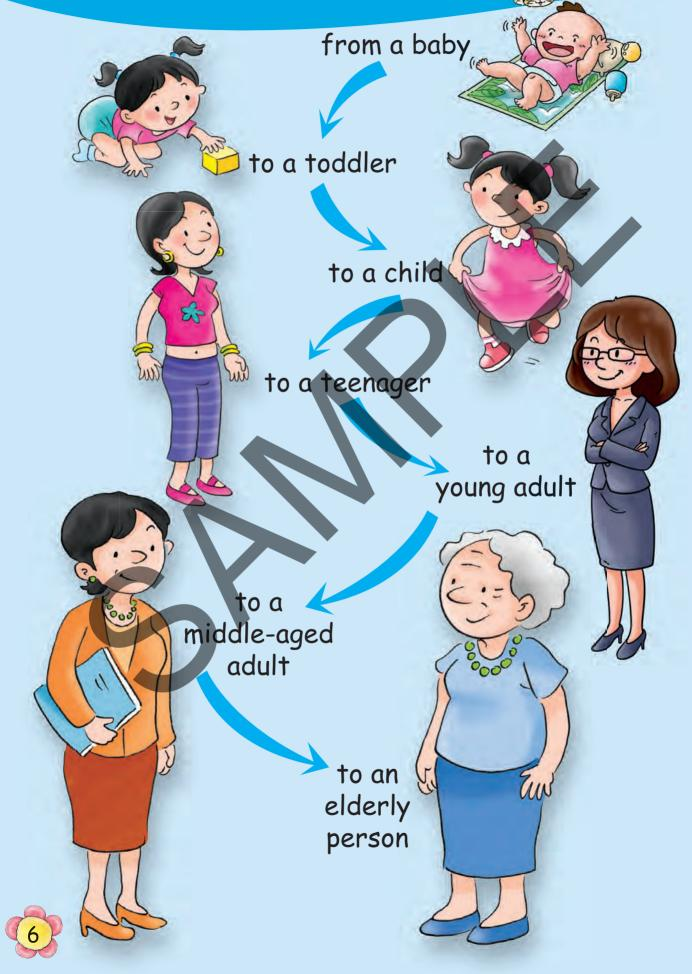




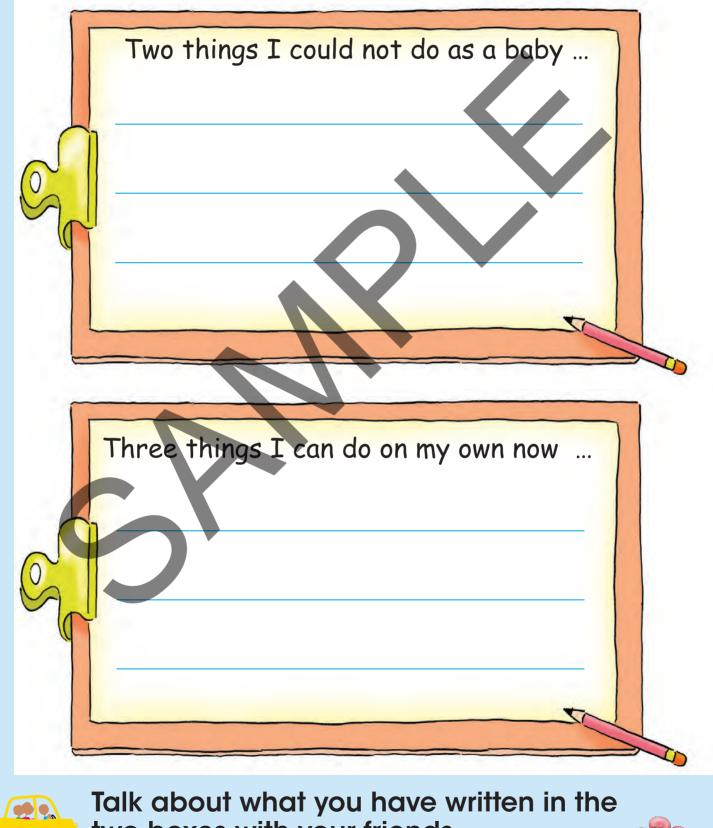




As you grow, you will change in many ways. You will grow taller and heavier. You will also learn new things.



 What are some things you can do now which you could not do as a baby? Write them down in the spaces below.



two boxes with your friends.



Take off your right shoe and sock. Clean your foot with some tissue paper. Trace the shape of your foot below. Find an adult and ask him to put his foot over your outline. See how much bigger his foot is!

